

# eManager Pro GPRS



**eManager Pro GPRS** is an OEM industrial controller which is equipped with a highperformance control unit with a Linux Yocto embedded and Node-RED software integrated. The device includes RS-232/485 serial communications, an Ethernet 10/100 port and Wi-Fi communications.

**eManager Pro GPRS** has been designed for the most challenging monitoring and control applications, where datalogging and storage is required. It is equipped with an ARM Cortex A7 CPU, 512MB RAM memory and 8GB eMMC flash memory.

In addition, **eManager Pro GPRS** can be expanded with Digital & Analogue I/O, Energy metering, PT-100 inputs, Supercapacitor and many more modules.

Power circuit			
Input voltage	85 264 Vac / 120 300 Vdc		
Frequency	47 63 Hz		
Consumption (a.c. / d.c.)	8,8 10,5 VA / 6,4 6,5 W		
Unidad de control			
CPU	ARM Cortex-A7 800 MHz		
RAM memory	512 MB DDR3		
Flash memory	8 GB eMMC		
Clock	RTC with supercapacitor to backup clock time		
Environmental conditions			
Temperature range	-20 +50°C		
Humidity range	5 95%		
Maximum working altitude	2000 m		
Mechanical characteristics			
Enclosure material	UL94 polycarbonate - Self-extinguishing V0		
Protection grade	IP20		
Unit dimensions (Width x Height x Length)	87,5 x 88,5 x 48 mm (5 DIN rail modules)		
Weight	180 g		
Mounting	DIN rail 46277 (EN 50022)		
Connectors	Pluggable terminals, max. wire section 1,5 mm <sup>2</sup>		
Characteristics and electrical security			
Electric shock protection	Double insulation class II		
Insulation	3 kVac		
Installation category	CAT III 300 V		
Wireless interface			
Wi-Fi	802.11 b/g/n (2,4 GHz)		
BT (optional)	4.2		
Serial interface			
Туре	RS-232 (full-duplex) / RS-485 (half-duplex). Galvanic isolation		
Baud rate	9600 115200 bps		
Network interface			
Туре	Ethernet		
Working speed	10/100 Mbps		
Standards			
Standards	UNE EN 61010-1, UNE-EN 61000-6-2, UNE-EN 61000-6-4		

# **TECHNICAL FEATURES**

# Pick Data

## INSTALLATION



Disconnect the device from the power supply (device and measuring system power supply) before maintaining, repairing or handling the device's connections. Please contact the after-sales service if you suspect that there is an operational fault in the device. The manufacturer of the device is not responsible for any damage resulting from failure by the user or

installer to heed the warnings and/or recommendations set out in this manual, nor for damage resulting from the use of non-original products or accessories or those made by other manufacturers.

eManager Pro GPRS has been designed for DIN rail mounting.

The unit must be connected to a power circuit that is protected with gl (IEC 269) or M type fuses with a rating of 0.5 to 2 A. It must be fitted with a circuit breaker or equivalent device, in order to be able to disconnect the unit from the power supply network. The power circuit must be connected with cables that have a minimum cross-section of 1mm<sup>2</sup>.

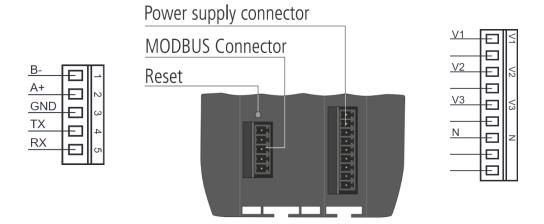


#### IMPORTANT

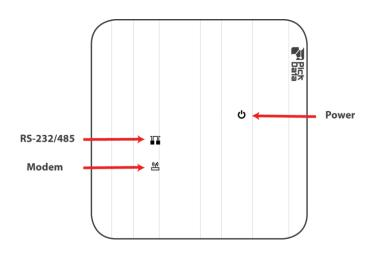
Consider that when the device is connected, the terminals may be hazardous to the touch, and opening the covers or removing elements may provide access to parts that are dangerous to the touch. Do not use the device until it is fully installed

#### CONNECTIONS

**eManager Pro GPRS** can be powered with a single voltage phase, via the connectors V3 and N, or as a three-phase power supply using all the voltage connectors.



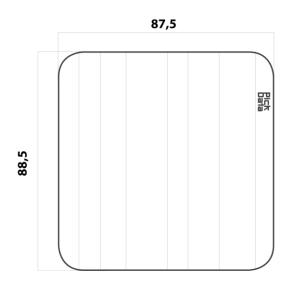
#### LEDS

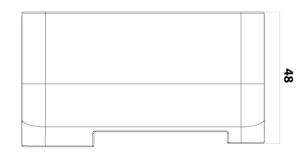


Led	Description
Power	Powered: Green
RS-232/485	Data transmission: Red Data reception: Green
Activity	Data transmission: Red Data reception: Green



### DIMENSIONS

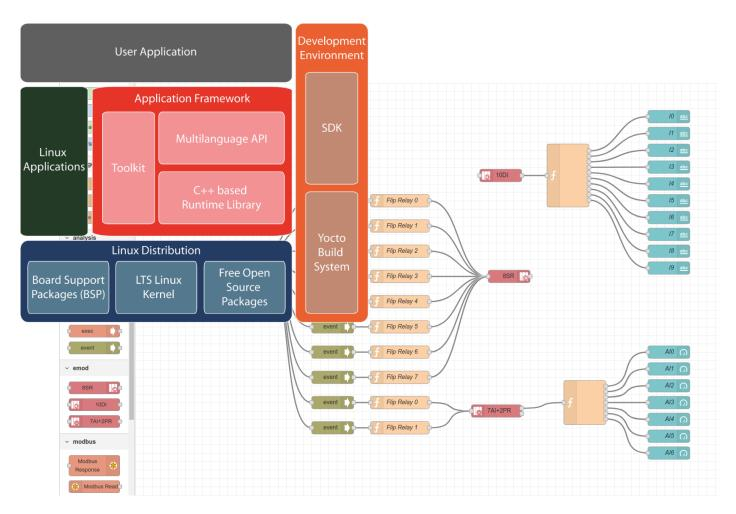




#### SOFTWARE PLATFORM

**eManager Pro GPRS** is equipped with a software platform designed for easily developing industrial and edge computing applications. With **eManager Pro GPRS** you can smoothly develop your application with our multilanguage API which include the most popular programming language for IoT applications (C, C++, Python, Go, Java...). In addition, **eManager Pro GPRS** fully integrates Node-RED which includes protocols such as Modbus, BACNET, MQTT, OPC-UA, together with easy communication with platforms like Amazon WBS, Microsoft Azure, Google Cloud and more.

If you want to learn more about how to work with eManager product range access to https://docs.pickdata.net





## MODEL REFERENCE

Model	Reference	Communication
eManager Pro GPRS	MODM004	RS-232/485, Ethernet, Wi-Fi & GPRS

### **EXTERNAL ANTENNA REFERENCE**

In case that an external antenna with cable is needed:

Model	Reference	Cable length	Connector type
Antenna wall-mounted indoor	E001	2 meters	SMA Male
Antivandal antenna IP67 multi-band 2G/LoRa/4G	E032	1 meter	SMA Male

#### SAFETY PRECAUTIONS



#### DANGER

Warns of a risk, which could result in personal injury or material damage caused by an incorrect handling or installation of the unit. In particular, handling with voltages applied may result in electric shock, which may cause death or serious injury to personnel. Defective installation or maintenance may also lead to the risk of fi re. Read the manual carefully prior to connecting the unit. Follow all installation and maintenance instructions throughout the unit's working life. Pay special attention to the installation standards of the National Electrical Code.

#### DISCLAIMER

PickData, SL reserves the right to make modifications to the device or the unit specifications set out in this instruction manual without prior notice.

PickData, SL on its web site, supplies its customers with the latest versions of the device specifications and the most updated manuals.

#### MAINTENANCE AND TECHNICAL SERVICE

The device doesn't require maintenance.

In the case of any query in relation to unit operation or malfunction, please contact the PickData, SL technical support service.

PickData, SL – Technical support service Calle Innovació, 3 08232 – Viladecavalls (Barcelona), SPAIN Tel: (34) 935 117 505 (España) Email: <u>sat@pickdata.net</u>